# **MIDCOAST DISTRICT:**

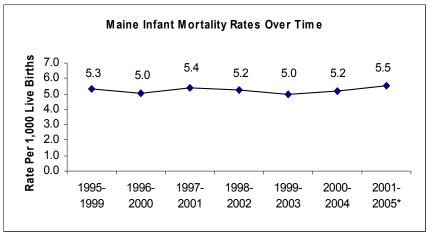
## Maternal/Child Health

## Perinatal Health

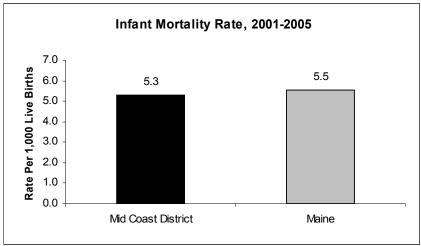
The health of infants often reflects the social, economic, and environmental conditions of a society and the systems of care available to support children and families.

By improving preconception and prenatal care and by enhancing systems of support for women and children, we can help improve birth outcomes and children's long-term health.

For more information about maternal and child health in Maine, contact Maine CDC's Division of Family Health, <a href="https://www.maine.gov/dhhs/bohdcfh/FamilyHealth/family.html">www.maine.gov/dhhs/bohdcfh/FamilyHealth/family.html</a>, and for more state-level data on maternal and child health in Maine, please visit: <a href="https://perfdata.hrsa.gov/mchb/mchreports/Search/search.asp">https://perfdata.hrsa.gov/mchb/mchreports/Search/search.asp</a>.

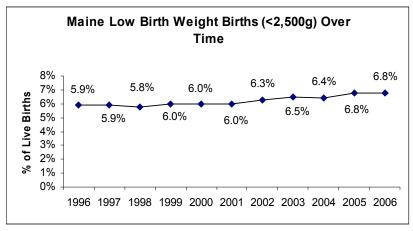


Source: 1995-2005 Maine Vital Records Data; 5-year rolling rates

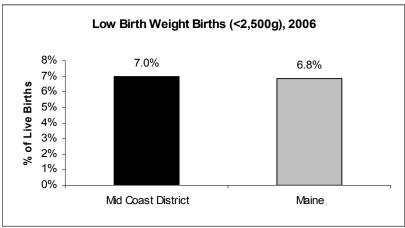


Source: 2001-2005 Maine Vital Records Data

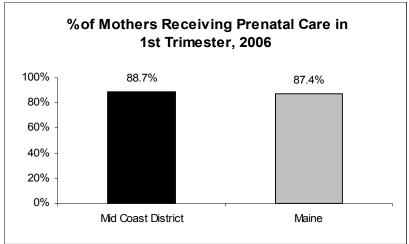
#### **MAINE CDC – December 2007**



Source: 1996-2006 Maine Vital Records Data



Source: 2006 Maine Vital Records Data



Source: 2006 Maine Vital Records

## **MAINE CDC – December 2007**

|   | Midcoast<br>District<br>Number | Midcoast District Rate or Percent (± Margin of Error) | Maine<br>State<br>Rate or Percent<br>(± Margin of Error) |
|---|--------------------------------|---|--|
| Infant Mortality <sup>1</sup>   | 8<br>(avg. per yr)             | 5.3 (± 1.6)<br>(Per 1,000 live births)                | 5.5 (± 0.5)<br>(Per 1,000 live<br>births)                |
| Live Births That Were Low Birth Weight (<2,500 grams) <sup>2</sup>                          | 111                            | 7.0% (±1.3)   | 6.8% (± 0.4)   |
| Infants Born to Women Receiving Prenatal Care Beginning in the First Trimester <sup>2</sup> | 1,417                          | 88.7% (±1.5)  | 87.4% (±0.6)   |

Source: 2001-2005 Maine Vital Records Data
 Source: 2006 Maine Vital Records Data

|                            | Midcoast District Percent (± Margin of Error) | Maine<br>State<br>Percent<br>(± Margin of Error) |
|----------------------------|---|--|
| Mothers Who Ever Breastfed | 81.2% (±8.4)                                  | 80.3% (±2.9)                                     |

Source: Maine Pregnancy Risk Assessment Monitoring System (PRAMS), 2005